

**Parallel Synthesis** 

**Photoredox Catalysis** 

**Electrochemistry** 

Winter 2023-24



# **Table of Contents**

# **Parallel Synthesis**

Aluminum Reaction Blocks	2
Standard (1mL) 24-Well: 2 • Standard (1mL) 96-Well: 3	
HPLC (2mL) 48-Well: 4 • 1 DRAM (4mL) 24-Well: 5 •	2 DRAM (8mL), 24-Well: <b>5</b>




# **NEW!** Gen II Reactors



# **Photoredox Catalysis**

NEW! Gen II Aluminum Reaction Blocks	6
Aluminum Reaction Blocks         Micro (50μL) 24-Well: 8 • Micro (50μL) 96-Well: 9 • Standard (1mL) 24-Well: 10 • Standard (1mL) 96-Well: 11         HPLC (2mL) 48-Well: 12 • 1 DRAM (4mL) 24-Well: 13 • 2 DRAM (8mL), 24-Well: 13	8
Temperature Controlled Reactors (TCR)	16
Lumidox Gen II LED arrays for Photoredox.  Controller: 19 · 96-position Arrays: 20 · Discovery: 23 · Other Arrays: 24	18
Thermal Transfer Decks (TTD)	25
Cell Culture / PCR Adapters	26
Flow Reactor for Photoredox	28
LumLamp for Photoredox	29






# 6



# **Electrochemistry**

HTe-Chem	30
Flow Electrolysis	32



30

### Accessories

EquaVAP® Evaporators: **34** • Collection Plates and Cap Mats: **36** • Thermal Adapter Plates: **37** Filter Plates and Vacuum Manifold: **38** • Vial Trays and Loaders: **39** • Powder transfer Plates: **40** 

# Photoredox Catalysis & Parallel Synthesis Reaction Blocks

**Parallel Synthesis** 

### Para-dox® Aluminum Reaction Blocks

A successful approach to high-throughput reaction screening requires the best tools available. Our comprehensive line of Photoredox Catalysis and Parallel Synthesis reaction blocks are exactly what you need. Designed specifically for high-throughput screening (HTS) applications, the SBS (SLAS/ANSI) format allows for use in any industry standard automation application.

- Useful for generating compound arrays (medicinal chemistry)
- Useful for conducting screening reaction conditions
- Can be used on tumble stirrers / hot plate stirrers / robotic platforms
- Can easily be used in a glovebox

- Temperature range -78°C 150°C
- Validated to have less than 5% solvent loss with prolonged heating above boiling point
- Silicone Rubber Mats provide compression sealing
- Teflon® PFA Films keep the glass reaction vials from sticking to the silicone rubber mats during heating


# Parallel Synthesis Reaction Blocks for Optimization of Chemical Processes

Tech Note: Parallel Synthesis Reaction Blocks are ideal for the optimization of chemical processes, lead generation optimization, and screening for optimal reaction conditions.






# Standard 24-Position Parallel Synthesis Reaction Block for 8x30mm, 1mL Glass Inserts




Description	Qty
Parallel Synthesis 24-Well Block Assembly. Includes Vial Rack, Top Cover, Bottom Cover, PFA Films, Rubber Mats, Screws and Rack Adapter	Each
Parallel Synthesis/Optimization 24-Well Block Assembly, no Rack Adapter	Each
Rack Adapter	Each
Replacement Films for 24 Position, Optimization Block	25
Replacement Mats for 24 Position, Optimization Block	25
3/8" Bottom Screws	100
1" Top Screws	100
	Bottom Cover, PFA Films, Rubber Mats, Screws and Rack Adapter Parallel Synthesis/Optimization 24-Well Block Assembly, no Rack Adapter Rack Adapter Replacement Films for 24 Position, Optimization Block Replacement Mats for 24 Position, Optimization Block 3/8" Bottom Screws

# Accessories for SD1000 24-Well Parallel Synthesis Blocks

Cat. No.	Description	Qty
84001-Case	1mL Clear Glass Shell Vials, 8 x 30mm	1000
13258	Stainless Steel Cylinder Stir Bars, 1.98mm x 4.80mm (for 8x30mm Vials)	1000
SD1000	Milwaukee M4 1/4in. Hex Screwdriver Kit. Includes 2 Batteries and Charger (Note: batteries not available for international shipping)	Each




Cat. No.	Description	Qty
96960	Parallel Synthesis 96-Well Block Assembly Includes Vial Rack, Top and Bottom Covers, PFA Films, Rubber Mats and Screws	Each
96967	Replacement Films for 96-Well Optimization Block	25
96965	Replacement Mats for 96-Well Optimization Block	25
1/2"SCREW96	1/2" Bottom Screws	100
1"SCREW	1" Top Screws	100

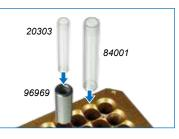


# **Standard 96-Position Parallel Synthesis Reaction Block**

for 8x30mm, 1mL Glass Inserts




Both the 24-well and 96-well blocks will hold  $750\mu$ L, 8x30mm flat-bottom glass inserts (part no. 84001). They will also hold  $250\mu$ L, 5x31mm inserts (part no. 20303) when used with anodized aluminum spacers (part no. 96969).



### Accessories

Cat. No.	Description	Qt
884001	Assembled Tray with 8 x 30mm Shell Vials	Eac
96969	Anodized Aluminum Spacers for 5 x 31mm Inserts	9
13258	SS Cylinder Stir Bars, 1.98mm x 4.80mm (for 8x30mm Vials)	100
SD1000	Milwaukee M4 1/4in. Hex Screwdriver Kit, includes 2 Batteries and	Eac
	Charger (Note: batteries not available for international shipping)	



# Top Cover with Wider Holes for 96-Well Reaction Blocks

- Enlarged (4.3mm) Holes
- 316 Stainless Steel
- Made for Automated Sampling Instruments


Cat. No.	Description	Qty
96985	Reaction Block Cover with Enlarged Holes, 6mm Thickness	Each
96986	Reaction Block Cover with Enlarged Holes, 3mm Thickness	Each

### **HPLC 48-Position Parallel Synthesis Reaction Block**

for 12x32mm, 2mL Glass Vials







Use with 12 x 32mm vials, sold separately.

Cat. No.	Description	Qty
48012	48-Well Aluminum Reaction Block for 12mm (2mL) OD Vials. Includes: Base Plate, Cover, Screws, PFA Film and 2 Rubber Mats	Each
48482	Rubber Mats for 48 Well (12mm OD) Reaction Blocks	25
48483	PFA films for 48 Well (12mm OD) Reaction Blocks	25
VSCREW48	1 1/4" Screws for 48-Well Aluminum Reaction Plate	100
11211-Case	11mm, 12 x 32, 2mL Wide Mouth Glass <b>Crimp/Snap</b> Vials	1000
11221-Case	11mm, 12 x 32, 2mL Wide Mouth Glass <b>Crimp</b> Vials	1000
11221M-Case	11mm, 12 x 32, 2mL Wide Mouth Glass <b>Crimp</b> Vials with Marking Spot	1000






### SS Cylinder Stir Bars for 2mL HPLC Vials

- Parylene Encapsulated
- For Photoredox and Parallel Synthesis Reaction Block Systems

Cat. No.	Description	Qty
13258	Stainless Steel Cylinder Stir Bars,	1000
	1.98mm x 4.80mm, for 2mL HPLC Vials	

### **Magnetic Stir Bars**

Cat. No.	Description	Qty
50225	Magnetic Stir Bars, 5mm x 2mm, PTFE Coated	25
502100	Magnetic Stir Bars, 5mm x 2mm, PTFE Coated	100



**48-Position Numbered Crimp Vial Assembly for Reaction Blocks** 

Jat. No.	Description	Q
8221M	48-Well <b>Numbered</b> Crimp Vial	Ea
	Assembly. Includes: Vials (11221M)	
	Marked 1-48; Stir Bar (13258) in	
	Each Vial; 48-Well Cap Mat (99948)	




Cap Mat for HPLC (2mL) Vials in **48-Position Block** 


Cat. No.	Description	Qt
99948	Clear Silicone/PTFE Cap Mat	
	for HPC Vials in 48-Position	
	Reaction Block	

### Parallel Synthesis vs. Photoredox Catalysis **Reaction Blocks**

Reactors for both applications are nearly identical. The difference lies in the base (vial rack) of the block. Reactors for parallel synthesis have wells with closed bottoms, whereas photoredox blocks have wells with open holes in the bottom allowing for light transmission via a Lumidox®II Array, as well as to read 2D barcodes.




analytical



NEW! Para-dox® Gen II Reaction Blocks for Parallel Synthesis are now available. See website.

### 1 Dram, 24-Position Parallel Synthesis Reaction Block with 20mm Well Spacing

for 14x45mm, 4mL Glass Vials - fits on Mettlers QX96





31531

31531-Case.

Use with 15 x 45mm vials, sold

separately. See part number

Cat. No. Description 24015 24-Well Aluminum Reaction Block for 15mm OD (1 Dram) Vials, Includes: Base Plate, Each Cover, Screws, PFA Film and 2 Rubber Mats 24282 25 High-Temp Silicone/Rubber Cover for 24-Well Reaction Blocks for Vials 24283 25 PFA Film (0.005" Thick) for 24-Well Reaction Blocks for Vials VSCREW24 100 1 3/4" Screws for 24-Well Aluminum Reaction Plate Qty Cat. No. Description 1000 31531-Case Advantage™ 13mm, 15 x 45, 4mL Clear Glass Screw Vials, Case PTFE Lined Cap 1000

### 2 Dram, 24-Position Parallel Synthesis Aluminum Reaction Block

for 17x60mm, 8mL Glass Vials







31760

Use with 17 x 60mm vials, sold separately. See part number 31760-Case.



24017	24-Well Aluminum Reaction Block for 17mm OD (2 Dram) Vials, Includes: Base Plate, Cover, Screws, PFA Film and 2 Rubber Mats	Each
24282	High-Temp Silicone/Rubber Cover for 24-Well Reaction Blocks for Vials	25
24283	PFA Film (0.005" Thick) for 24-Well Reaction Blocks for Vials	25
VSCREW24	1 3/4" Screws for 24-Well Aluminum Reaction Plate	100
Cat. No.	Description	Qty
31760-Case	Advantage™ 17 x 60mm, 8mL Clear Glass Screw Vials, Case	1000
31542-CASE	15mm Solid Black Polypropylene Screw Caps with PTFE/F217 Liners	1000
31543-CASE	Black Open Top PP Cap with PTFE/Silicone (0.065") Septa, 15-425mm Thread	1000



Cat. No.

# **NEW!** Gen II Reaction Blocks

Para-dox SLAS footprint aluminum reaction blocks are now available in a 4 or 5-bolt configuration. Some benefits of these new blocks include:

- Less bolts = less time to assemble
- Less light bleed (48 and 96 position blocks)
- Less Maintenance
- Vials fit tighter (less shifting)
- Port for thermocouple, sensors, etc.
- Corner holes on both the lid and the bottom for accessory attachment
- Longer lasting screws (larger diameter, larger threads)
- Larger holes in lid to accommodate a variety of needle sizes
- Only one 1/8" rubber mat compared to two 1/16" mats on previous versions (makes for easier assembly)



# Standard 96-Position Photoredox Reaction Block, Gen II for 1mL, 8x30mm Glass Inserts

Photoredox Catalysis & Parallel Synthesis Reaction Blocks

**Gen II Aluminum Reaction Blocks** 

Catalog No.	Description	Qty
101960	4-Bolt, 96-Well Aluminum Reaction Block for 8x30mm (1mL) Glass Inserts. Includes: Base Plate, Cover, Screws, PFA Film and Rubber Mats	Each
101968	Top PFA Films for Gen II 96-Well (101960) and 48-Well (101480) Reactors	25
101967	Top Rubber Mats for Gen II 96-Well (101960) and 48-Well (101480) Reactors	25
101965	Bottom Rubber Mats for Gen II 96-Well Reactor (101960)	25
SHS0034	Socket Head Screws for Gen II 96-Well and 48-Well Reactors	5









# Standard 48-Position Photoredox Reaction Block, Gen II for 2mL, 12x32mm Vials

Catalog No.	Description	Qty
101480	4-Bolt, 48-Well Aluminum Reaction Block for 12x32mm (2mL) Vials. Includes: Base Plate, Cover, Screws, PFA Film and Rubber Mat	Each
101968	Top PFA Films for Gen II 96-Well (101960) and 48-Well (101480) Reactors	25
101967	Top Rubber Mats for Gen II 96-Well (101960) and 48-Well (101480) Reactors	25
SHS0034	Socket Head Screws for Gen II 96-Well and 48-Well Reactors	5









# 1 Dram 24-Position Photoredox Reaction Block, Gen II with 18mm Well Spacing - for 4mL (1 Dram), 15x45mm Vials

Catalog No.	Description	Qty
101240	5-Bolt, 24-Well Aluminum Reaction Block for 15x45mm (4mL) Vials. Includes: Base Plate, Cover, Screws, PFA Film and Rubber Mat	Each
101248	Top PFA Films for Gen II 24-Well Reactor (101240)	25
101247	Top Rubber Mats for Gen II 24-Well Reactor (101240)	25
SHS0114	Socket Head Screws for Gen II 24-Well Reactors and 96-Well Lightweight Reactors	5









# Standard 96-Position Photoredox LIGHTWEIGHT Reaction Block, Gen II

for 1mL, 8x30mm Glass Inserts

- 37% lighter than Gen II, 96-well standard 4-bolt reactor
- Great for use on a low-capacity balance with a 500g max limit
- Reduced weight allows for better centrifuge performance
- 9mm Well Spacing

Catalog No.	Description	QTY
102960	4-Bolt, 96-Well LIGHTWEIGHT Aluminum Reaction Block for 1mL, 8x30mm Glass Inserts. Includes Vial Rack, Top Cover, PFA Sheet, Rubber Mats and Screws	Each
102968	Top PFA Films for Gen II LIGHTWEIGHT 96-Well Reactor (102960)	25
102967	Top Rubber Mats for Gen II LIGHTWEIGHT 96-Well Reactor (102960)	25
102965	Bottom Rubber Mat for Gen II LIGHTWEIGHT 96-Well Reactor (102960) - (two required per block)	Each
SHS0114	Socket Head Screws for Gen II 24-Well Reactors and 96-Well Lightweight Reactors	Ę


### 96-Well Reactor Assembly Weight\*

Gen II, Lightweight (102960): 477.8g - Base only, no lid or screws: 267.8g

Gen II, 4-Bolt (101960): Gen I, Original (96973):

\* Weight without vials. Adding vials will add ~ 131g.









For easy loading, see Assembled 96-Well Vial Trays on page 39

# Parallel Synthesis vs. Photoredox Catalysis Reaction Blocks

769.0g

536.0g

Reactors for both applications are nearly identical. The difference lies in the base (vial rack) of the block. Reactors for parallel synthesis have wells with closed bottoms, whereas photoredox blocks have wells with open holes in the bottom allowing for light transmission via a Lumidox®II Array, as well as to read 2D barcodes.

Parallel Synthesis Block, Gen II



Photoredox Catalysis Block, Gen II



NEW! Para-dox® Gen II Reaction Blocks for Parallel Synthesis are now available. See website.



# **Photoredox Catalysis**




- Validated to have less than 5% solvent loss with prolonged heating above boiling point
- Temperature range -78°C 150°C
- Quality Stirring with Tumble Stirring
- Silicone Rubber Mats provide compression sealing
- Teflon® PFA Films keep the glass reaction vials from sticking to the silicone rubber mats during heating

### **Photoredox Catalysis Reaction Blocks for Screening Chemistry**








### Micro 24-Position Photoredox Reaction Block for 50µL, 4x21mm Micro Vial Glass Inserts

• 4x21mm flat-bottom glass micro vials, 50µL volume (25µL maximum volume if using tumble stir bars)


Cat. No.	Description	Qty
24250	Photoredox 24-Well Micro Block Assembly Includes Vial Rack, Bottom and Top Covers, PFA Sheets, Rubber Mats and Screws	Each
24251	24-Well Vial Rack for Photoredox Micro	Each
24252	Bottom Plate for Photoredox Micro	Each
24257	Bottom PFA Films	25
24258	Bottom Rubber Mats	25
24256	Top Cover for 24-Well Photoredox Micro	Each
24261	Top PFA Films for 24-Well Photoredox Micro	25
24262	Top Rubber Mats for 24-Well Photoredox Micro	25
1/2"SCREW96	1/2" Bottom Screws	100
1"SCREW	1" Top Screws	100


### **Accessories**

Cat. No.	Description	Qty
10421-Case	Micro Vials - 50µL Flat Bottom Glass Inserts, 4x21mm	1000
13257	Magnetic Tumble Stir Bars, 1.32mm x 1.57mm (Fleas)	1000
24245	Rack Adapter	Each









### Micro 96-Position Photoredox Reaction Block for 50µL, 4x21mm Micro Vial Glass Inserts

• 4x21mm flat-bottom glass micro vials, 50µL volume (25µL maximum volume if using tumble stir bars)

Cat. No.	Description	Qty
96970	Photoredox 96-Well Micro Block Assembly Includes Vial Rack, Bottom and Top Covers, PFA Sheets, Rubber Mats and Screws	Each
6971	96-Well Vial Rack for Photoredox Micro	Each
6972	Bottom Plate for Photoredox Micro	Each
6977	Bottom PFA Films	25
6978	Bottom Rubber Mats	25
96976	Top Cover for 96-Well Photoredox Micro, 6.35mm Thick, 2.54mm Holes	Each
96981	Top PFA Films for 96-Well Photoredox Micro	25
96982	Top Rubber Mats for 96-Well Photoredox Micro	25
/2"SCREW96	1/2" Bottom Screws	100
"SCREW	1" Top Screws	100
·		







### **Accessories**

Cat. No.	Description	Qty
13257	Magnetic Tumble Stir Bars, 1.32mm x 1.57mm (Fleas)	1000
SD1000	Milwaukee M4 1/4in. Hex Screwdriver Kit. Includes 2 Batteries and Charger (Note: batteries not available for international shipping)	Each






- Validated to have less than 5% solvent loss with prolonged heating above boiling point
- Temperature range -78°C 150°C
- Quality Stirring with Tumble Stirring
- Silicone Rubber Mats provide compression sealing
- Teflon® PFA Films keep the glass reaction vials from sticking to the silicone rubber mats during heating










### PRODUCT NOTE:

HTE (High Throughput Equipment) Kits are available (see website)





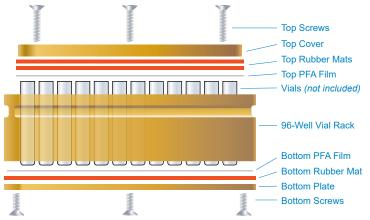
Cat. No.	Description	Qty
24253	Photoredox 24-Well Block Assembly - Includes Vial Rack,	Each
	Top Cover, Bottom Cover, PFA Films, Rubber Mats, Screws	
24247	Replacement Top Films for 24 Position, Photoredox Block	25
24248	Replacement Top Mats for 24 Position, Photoredox Block	25
24259	Replacement Bottom Films for 24 Position, Photoredox Block	25
24260	Replacement Bottom Mats for 24 Position, Photoredox Block	25
3/8"SCREW24	3/8" Bottom Screws	100
1"SCREW	1" Top Screws	100
24245	Rack Adapter, Optional	Each


### **Accessories**

Cat. No.	Description	Qty
84001-Case	1mL Clear Glass Shell Vials, 8 x 30mm	1000
13258	Stainless Steel Cylinder Stir Bars, 1.98mm x 4.80mm (for 8x30mm Vials)	1000
SD1000	Milwaukee M4 1/4in. Hex Screwdriver Kit. Includes 2 Batteries and Charger (Note: batteries not available for international shipping)	Each









### **Standard 96-Position Photoredox Reaction Block**


for 8x30mm, 1mL Glass Inserts

Cat. No.	Description	Qty
96973	Photoredox 96-Well Block Assembly	Each
	Includes: Vial Rack, Covers, Mats, Films and Screws	
96967	Replacement Top Films for 96-Well Photoredox Block	25
96965	Replacement Top Mats for 96-Well Photoredox Block	25
96979	Replacement Bottom Films for 96-Well Photoredox Block	25
96980	Replacement Bottom Mats for 96-Well Photoredox Block	25
1/2"SCREW96	1/2" Bottom Screws	100
1"SCREW	1" Top Screws	100

### **Accessories**



Cat. No.	Description	Qty
13258	SS Cylinder Stir Bars, 1.98mm x 4.80mm (for 8x30mm Vials)	1000
SD1000	Milwaukee M4 1/4in. Hex Screwdriver Kit, includes 2 Batteries and Charger (Note: batteries not available for international shipping)	Each



### Top Cover with Wider Holes for 96-Well Reaction Blocks

- Enlarged (4.3mm) Holes for Automated Sampling Instruments


Cat. No.	Description	Qty
96985	Reaction Block Cover with Enlarged Holes, 6mm Thickness	Each
96986	Reaction Block Cover with Enlarged Holes, 3mm Thickness	Each

### **HPLC 48-Position Photoredox Reaction Block**

for 12x32mm, 2mL Glass Vials

**Photoredox Catalysis** 







Use with 12 x 32mm vials, sold separately

Cat. No.	Description	Qty
48612	48-Well <b>Open Top/Open Bottom</b> Aluminum Reaction Block for 12mm (2mL) OD Vials. Includes: Base Plate, Cover, Screws, PFA Film and 2 Rubber Mats	Each
48482	Rubber Mats for 48 Well (12mm OD) Reaction Blocks	25
48483	PFA films for 48 Well (12mm OD) Reaction Blocks	25
VSCREW48	1 1/4" Screws for 48-Well Aluminum Reaction Plate	100
11211-Case	11mm, 12 x 32, 2mL Wide Mouth Glass Crimp/Snap Vials	1000
11221-Case	11mm, 12 x 32, 2mL Wide Mouth Glass <b>Crimp</b> Vials	1000
11221M-Case	11mm, 12 x 32, 2mL Wide Mouth Glass <b>Crimp</b> Vials with Marking Spot	1000





### SS Cylinder Stir Bars for 2mL HPLC Vials

- Parylene Encapsulated
- For Photoredox and Parallel Synthesis Block Systems

Description	Qty
Stainless Steel Cylinder Stir Bars,	1000
1.98mm x 4.80mm, for 2mL HPLC Vials	
	Stainless Steel Cylinder Stir Bars,

### **Magnetic Stir Bars**

Cat. No.	Description	Qty
50225	Magnetic Stir Bars, 5mm x 2mm, PTFE Coated	25
502100	Magnetic Stir Bars, 5mm x 2mm, PTFE Coated	100



48-Position Numbered Crimp Vial Assembly for Reaction Blocks

at. No.	Description	Qty	
8221M	48-Well Numbered Crimp Vial	Each	
	Assembly. Includes: Vials (11221M)		
	Marked 1-48; Stir Bar (13258) in		
	Each Vial; 48-Well Cap Mat (99948)		



Cap Mat for HPLC (2mL) Vials in 48-Position Block

Cat. No.	Description	Qty
99948	Clear Silicone/PTFE Cap Mat	5
	for HPC Vials in 48-Position	
	Reaction Block	







### NEW!

Gen II Para-dox Reaction blocks are now available. See page 6 for more information.

### 1 Dram 24-Position Photoredox Reaction Block

for 15x45mm, 4mL Glass Vials







Use with 15 x 45mm vials, sold separately. See part number 31531-Case.



 Cat. No.
 Description
 Qty

 24615
 24-Well, Open Top/Open Bottom Aluminum Reaction Block for 15mm OD (1 Dram) Vials. 20mm spacing between well centers. Includes: Base Plate, Cover, Screws, PFA Film and 2 Rubber Mats
 Each

 24282
 High-Temp Silicone/Rubber Cover for 24-Well Reaction Blocks for Vials
 25

 24283
 PFA Film (0.005" Thick) for 24-Well Reaction Blocks for Vials
 25

 VSCREW24
 1 3/4" Screws for 24-Well Aluminum Reaction Plate
 100

Cat. No.	Description	Qty
31531-Case	Advantage™ 13mm, 15 x 45, 4mL Clear Glass Screw Vials, Case	1000
31554-Case	PTFE Lined Cap	1000

### 2 Dram 24-Position Photoredox Reaction Block

for 17x60mm, 8mL Glass Vials








Use with 17 x 60mm vials, sold separately. See part number 31760-Case.



24617	24-Well, <b>Open Top/Open Bottom</b> Aluminum Reaction Block for 17mm OD (2 Dram) Vials. 20mm spacing between well centers. Includes: Base Plate, Cover, Screws, PFA Film and 2 Rubber Mats	
24282	High-Temp Silicone/Rubber Cover for 24-Well Reaction Blocks for Vials	25
24283	PFA Film (0.005" Thick) for 24-Well Reaction Blocks for Vials	25
VSCREW24	1 3/4" Screws for 24-Well Aluminum Reaction Plate	100
Cat. No.	Description	Qty
31760-Case	Advantage™ 17 x 60mm, 8mL Clear Glass Screw Vials, Case	1000
31542-CASE	15mm Solid Black Polypropylene Screw Caps with PTFE/F217 Liners	1000
31543-CASE	Black Open Top PP Cap with PTFE/Silicone (0.065") Septa. 15-425mm Thread	1000

31760





### **24-Position Aluminum Reaction Blocks**

- Useful for generating compound arrays (medicinal chemistry)
- Useful for conducting screening reaction conditions
- SBS plate format allows for use in multiple automation applications
- Can be used on tumble stirrers / hot plate stirrers / robotic platforms
- Can easily be used in a glovebox
- · Sealed with/ PFA Film and Rubber Mats

### 1 Dram 24-Position Photoredox Reaction Block with 18mm Well Spacing

for 15x45mm, 4mL Vials







Use with 15 x 45mm vials, sold separately. See part number 31531-Case.



S	2
	31554

Cat. No.	Description	Qty
24626	24-Well Aluminum Reaction Block with 18mm spacing between well centers. For 15mm OD (1 Dram) Vials. Includes: Base Plate, Cover, Screws, PFA Film and 2 Rubber Mats	Each
24120	Silicone/Rubber Mats for 24 Well, 18mm Spacing Reaction Blocks	25
24121	PFA Films for 24 Well, 18mm Spacing Reaction Blocks	25
VSCREW24	1 3/4" Screws for 24-Well Aluminum Reaction Plate	100

Cat. No.	Description	Qty
31531-Case	Advantage™ 13mm, 15 x 45, 4mL Clear Glass Screw Vials, Case	1000
31554-Case	PTFE Lined Cap	1000



### 24-Well Reaction Block with Temperature Transfer Cover

The 24-well, 18mm well spaced Photoredox Reaction Block is also available with a Temperature Transfer Cover included. The cover replaces the rubber mat and PFA film, which is not included in this assembly. The cover is also available separately.

Cat. No.	Description	Qty
24627	24-Well Reaction Block with 18mm spacing between well centers. For 15mm OD (1 Dram) Vials. Includes: Base Plate, Temperature Transfer Cover and Screws	Each
24122	Temperature Transfer Cover for 24-Well Reactors with 18mm Well Spacing	Each

## **NEW!**

1 Dram 24-Position Photoredox Reaction Block with 18mm Well Spacing, Gen II for 15x45mm, 4mL Vials


### **Benefits of Gen II Reactors**

- Less bolts = less time to assemble
- Less Maintenance

for 1 DRAM (4mL) Vials

- Port for thermocouple, sensors, etc.
- Corner holes on both the lid and the bottom for accessory attachment
- Longer lasting screws (larger diameter, larger threads)
- Larger holes in lid to accommodate a variety of needle sizes









Catalog No.	Description	Qty
01240	5-Bolt, 24-Well Aluminum Reaction Block for 15x45mm (4mL) Vials. Includes: Base Plate, Cover, Screws, PFA Film and Rubber Mat	Each
101248	Top PFA Films for Gen II 24-Well Reactor (101240)	25
01247	Top Rubber Mats for Gen II 24-Well Reactor (101240)	25
SHS0114	Socket Head Screws for Gen II 24-Well Reactors and 96-Well Lightweight Reactors	5





### **Lumidox® II 24-position LED Arrays with 18mm Spacing**

Built specifically for use with our Para-dox® 24-well, 18mm spaced **Reactor Blocks** 

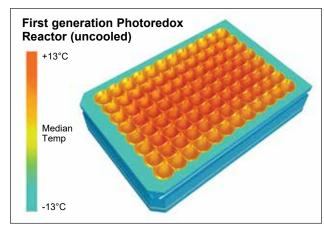
See page 20 for more information about Lumidox® II

		<b>Active Cooling Base</b>	Flow-Through Base*	Solid Base*
Wavelength (nm)	Description	Catalog No.	Catalog No.	Catalog No.
UV365	24-Well LED Array with 18mm Spacing, Lens Mat	LUM22418LA365	LUM22418LF365	LUM22418LS365
UV375	24-Well LED Array with 18mm Spacing, Lens Mat	LUM22418LA375	LUM22418LF375	LUM22418LS375
UV385	24-Well LED Array with 18mm Spacing, Lens Mat	LUM22418LA385	LUM22418LF385	LUM22418LS385
UV395	24-Well LED Array with 18mm Spacing, Lens Mat	LUM22418LA395	LUM22418LF395	LUM22418LS395
UV405	24-Well LED Array with 18mm Spacing, Lens Mat	LUM22418LA405	LUM22418LF405	LUM22418LS405
420-VIOLET	24-Well LED Array with 18mm Spacing, Lens Mat	LUM22418LA420	LUM22418LF420	LUM22418LS420
445-INDIGO	24-Well LED Array with 18mm Spacing, Lens Mat	LUM22418LA445	LUM22418LF445	LUM22418LS445
470-BLUE	24-Well LED Array with 18mm Spacing, Lens Mat	LUM22418LA470	LUM22418LF470	LUM22418LS470
505-CYAN	24-Well LED Array with 18mm Spacing, Lens Mat	LUM22418LA505	LUM22418LF505	LUM22418LS505
527-GREEN	24-Well LED Array with 18mm Spacing, Lens Mat	LUM22418LA527	LUM22418LF527	LUM22418LS527
590-AMBER	24-Well LED Array with 18mm Spacing, Lens Mat	LUM22418LA590	LUM22418LF590	LUM22418LS590
630-RED	24-Well LED Array with 18mm Spacing, Lens Mat	LUM22418LA630	LUM22418LF630	LUM22418LS630
WHITE	24-Well LED Array with 18mm Spacing, Lens Mat	LUM22418LAWHT	LUM22418LFWHT	LUM22418LSWHT


\* requires the use of a sufficient chiller/cooling device







Simulated heat maps of a standard 96-well Photoredox Reactor Block vs. a Temperature Controlled Reactor (TCR) when used with a Lumidox®II 48 Position LED Array at full power (stage 5).



### **Temperature Controlled Reactor (TCR)**

- Use to screen up to 48 individual micro-vials at near-equal temperatures
- Provides extremely uniform thermal control for high throughput experimentation (HTE) with a temperature difference of +/- 1°C
- · Capable of enhanced reproducibility in heating and cooling applications
- High quality leak-proof CPC fittings for quick and easy tubing connection and removal
- Compatible with a wide range of heat transfer fluids such as water (down to 5°C), ethylene glycol, polypropylene glycol and siliconebased fluids (ie SYLTHERM™)
- Designed to standard SLAS dimensions (127.75mm x 85.5mm) with standard 9mm well-to-well pitch
- Compatible with auto-samplers and other staples of high throughput chemistry
- 4mm holes in lid allow for use with most common auto sampler
- Threaded holes (6-32) in lid for accessory attachment

In order to achieve the performance specifications of the TCR system, a Lumidox® II 48 Position LED Array (made specifically to match the TCR) is required. See next page.

The TCR is a fluid-filled reactor that keeps temperature consistent throughout the block and around your samples. It greatly reduces excessive heat that can be caused by external sources, such as the Lumidox®II 48 LED Array (designed specifically for the TCR). Any fluid within the specified range can be pumped through the reactor to maintain well-to-well temperature uniformity.

Extreme temperature differences, thermal inconsistency, and thermal overload can all impact experimental validity, especially when using techniques like photocatalysis. The TCR solves these issues. Standard 96-well reactor blocks have no internal fluid path and no way to accurately set and control temperature uniformity. As such, high-powered LEDs used for photocatalysis reactions can produce an overall reactor heat gradient of up to +/- 13°C, with severe heat island effects. Analytical's TCR is capable of controlling temperatures to a uniformity of +/- 1°C.

Internal testing and design ensure that the TCR is fully compatible with all accessories provided by Analytical. Each TCR unit undergoes a gas-tight and watertight evaluation before they are released.

# PRODUCT NOTE:

The TCR accommodates 8x x30mm vials. A 1-Dram TCR is currently in development.



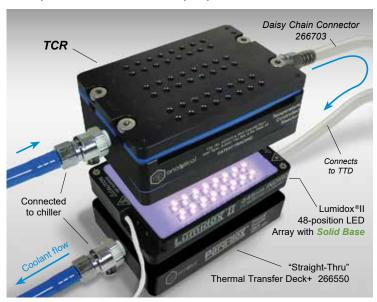
### **Temperature Controlled Reactor**

• For 8x30mm Vials • 48 Wells (6 Rows of 8) • 9mm Well Spacing

Cat. No.	Description	Qty
489900	48 Well TCR. Includes: PFA Film, Blue Fluorosilicone Rubber Sealing Mat, Rubber	Each
	Gasket, Silicone O-Rings, CPC Fittings, PUR Tubing, Screws. Vials not included.	
489906	1/8" Thick, Blue Fluorosilicone Rubber Sealing Mats for TCR	5
489907	0.005" Thick PFA Sealing Films for TCR	25
489908	9mm OD, 6mm ID, 1.5mm Wide Silicone O-rings for TCR	50
SHS0034	18-8 SS Low-Profile Socket Head Screw w/ Hex Drive, 5/16"-18 Threads, 3/4" Long	5
TCubeEdge	Recirculating Chiller. Operating Range: 0°C - 65°C	Each
84001-Case	1mL Clear Glass Shell Vials, 8 x 30mm	1000
488401	Well Tray for TCR, Pre-loaded with 48 8x30 Shell Vials (84001-CASE)	Ea

### Solid Base Lumidox®II 48-position LED Array for TCR

- · Lens Mat surface
- Requires Thermal Transfer Deck (TTD) connected to chiller



Configuration option 1: TCR used in conjunction with a Lumidox®II 48-position Solid Base LED Array, a "Straight-Thru" Thermal Transfer Deck+ (for additional cooling of array) and connected to an external liquid chiller.

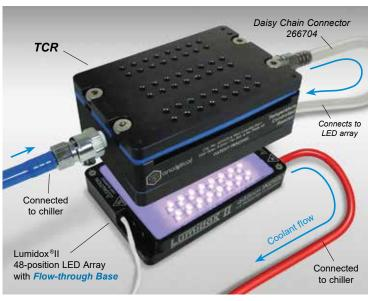
Cat. No.	Wavelength (nm)	Cat. No.	Wavelength (nm
LUM248LS365	UV365	LUM248LS470	470-BLUE
LUM248LS375	UV375	LUM248LS505	505-CYAN
LUM248LS385	UV385	LUM248LS527	527-GREEN
LUM248LS395	UV395	LUM248LS590	590-AMBER
LUM248LS405	UV405	LUM248LS630	630-REI
LUM248LS445	445-INDIGO	LUM248LSWHT	WHITE

### **Required Parts** Cat. No. Description Para-dox® "Straight-Thru" Each Thermal Transfer Deck+ (TTD+) Daisy Chain Connector for TCR and "Straight-Thru" TTD+



### Flow-Through Base Lumidox®II 48-position LED Array for TCR

- Lens Mat surface
- Connects directly to chiller, no TTD needed



Configuration option 2: TCR used in conjunction with a Lumidox®II 48-position Flow-Through Base LED Array (self cooling) and connected to an external liquid chiller.

Cat. No.	Wavelength (nm)	Cat. No.	Wavelength (nm)
LUM248LF365	UV365	LUM248LF470	470-BLUE
LUM248LF375	UV375	LUM248LF505	505-CYAN
LUM248LF385	UV385	LUM248LF527	527-GREEN
LUM248LF395	UV395	LUM248LF590	590-AMBER
LUM248LF405	UV405	LUM248LF630	630-RED
LUM248LF445	445-INDIGO	LUM248LFWHT	WHITE

Required Parts					
Cat. No.	Description	Qty			
266704	Daisy Chain Connector for TCR and Flow-through LED Array	Each			





- Temperature Controlled Reactor (TCR)\* cools vials
- Thermal Transfer Deck (TTD)\* cools LED Array (solid base)
- LED Array with solid base needs TTD and chiller for cooling
- LED Array with flow-through base\* connects directly to chiller, no TTD needed
- \* Connects to **External Liquid Chiller**, required



973-616-0700

# **Photoredox Catalysis**





### **Lumidox® II Line of products:**

- 96-position LED Arrays
- 48-position LED Arrays for TCR (see page 17)
- 24-position Arrays
- LumLamps
- Lumidox II Controller
- Cell Culture Plate Adapters for **Lumidox II LED Arrays** (see website)

### **Key Features:**

- Reduces photochemical reaction time
- Up to 5 selectable output STAGES
- Up to 15 wavelengths available
- Higher optical/radiometric power than previous Lumidox line of products
- Patented LED array design
- Experiment with electro-photochemical reactions by pairing with HTe<sup>-</sup>Chem **Electrochemistry Assemblies** (see page 30)



### For Photoredox **Catalysis Applications**

Taking advantage of recent breakthroughs in LED technology, Analytical now offers the next generation Lumidox® II with higher optical/radiometric power than ever before. Lumidox II offers a multitude of unique and complimenting photonic devices, in varying wavelengths, amplitudes and footprints.

The Lumidox II collection includes new LED Arrays with a wider range of options to choose. Also, check out our LumLamp for experimental applications. All of our Lumidox II illumination devices are controlled by the Lumidox II controller.

### **Lumidox II Arrays and LumLamps are** available in up to 15 wavelengths:


365 (UV365) 405 (UV405) 505 (Cyan) 660 (Deep Red) 375 (UV375) 420 (Violet) 527 (Green) 730-IR (Infrared) 385 (UV385) 445 (Indigo) 590 (Amber) White 395 (UV395) 470 (Blue) 630 (Red)

Analytical has also developed a myriad of complimentary apparatus that works with Lumidox. These range from SLAS cooling blocks to our new Temperature Controlled Reactors (TCR, page 16). We also offer high throughput electrochemical assemblies that can work with Lumidox to expand your experimentation into electro-photochemical reactions (see page 30).

# **Lumidox II Controller**

### **Peripheral Devices**





### Lumidox® II Controller

- Controls the output of a Lumidox Array or LumLamp
- Select one of 5 levels of optical power (STAGES). STAGES are displayed in easy to read, easy to calculate whole numbers.
- Onboard illumination elapsed timer
- Automatic countdown shut-off timer
- USB Enabled API for advanced users running their setups remotely

Catalog No.	Description
LUM2CON	Lumidox II LED Controller. Includes: Controller,
	Power Supply, Power Cable, Manual

### PRODUCT NOTE:

Arrays and LumLamps are tuned in-house. Calibration data is stored onboard (not on the controller), allowing the use of different illuminators with one controller. Note: the controller can operate different Lumidox devices, but only 1 device at a time.

### **LED Output STAGES**

By default, all Lumidox II devices are factory calibrated with 5 discrete linearly stepped output STAGES. STAGE 1 output is the least radiometric power while STAGE 5 output is the most. STAGES are calibrated to the nearest whole number of radiant flux, and displayed in milliwatts (mW).

Linear Step (default)

STAGE 1 - 50mW STAGE 2 - 100mW STAGE 3 - 150mW STAGE 4 - 200mW

STAGE 5 - 250mW



### **Custom LED Tuned STAGES**

Analytical offers custom tuned stages to meet specific and unique requirements. These can range from maximum light output to low output to tight resolution.

**NOTE:** STAGE settings are stored on each individual Lumidox<sup>®</sup> II **peripheral** device (LED Array or Lumlamp), and are not tunable via the controller. Custom STAGE settings can only be calibrated by Analytical Sales and Services prior to shipment. Please contact Analytical before ordering.

High Output (for more aggressive reactions)

**STAGE 1 - 100mW** STAGE 2 - 200mW STAGE 3 - 400mW

STAGE 4 - 600mW STAGE 5 - 800mW

**High Resolution** (for greater precision)


**STAGE 1 - 100mW STAGE 2 - 110mW STAGE 3 - 115mW STAGE 4 - 120mW** 

STAGE 5 - 125mW

Low Output (good for cell culture and PCR)

**STAGE 1 - 20mW** STAGE 2 - 40mW STAGE 3 - 60mW **STAGE 4 - 80mW** STAGE 5 - 100mW





### **Lumidox® II LED Arrays**

U.S. Patent No. 11,458,447

Our patented LED arrays provide wavelength and power specific illumination to samples for photoredox catalysis applications.

**Lumidox® II LED Arrays - Array Surface Styles** 

- Up to 15 different color wavelengths are available\*
- 5 output STAGES (customizeable) with calibration data stored on board\*\*
- Available in two Surface Mat styles
- Three options for Base configurations

### Radiant Flux Values per STAGE - Example

(typical values for 96-Position LED Arrays with Active Cooling Base and Lens Mat)

	STAG	E 1	STAG	E 2	STAG	E 3	STAG	E 4	STAG	E 5
Wavelength	Per well (mW)	Total (W)								
UV365	25	2.4	55	5.3	80	7.7	105	10.1	135	13.0
UV375	25	2.4	50	4.8	75	7.2	110	10.6	140	13.4
UV385	30	2.9	65	6.2	100	9.6	145	13.9	165	15.8
UV395	30	2.9	65	6.2	105	10.1	140	13.4	170	16.3
UV405	25	2.4	60	5.8	90	8.6	125	12	160	15.4
420-Violet	30	2.9	60	5.8	90	8.6	120	11.5	150	14.4
445-Indigo	60	5.8	120	11.5	195	18.7	240	23.0	295	28.3
470-Blue	45	4.3	95	9.1	140	13.4	180	17.3	220	21.1
505-Cyan	35	3.4	65	6.2	90	8.6	115	11.0	135	13.0
527-Green	25	2.4	55	5.3	80	7.7	100	9.6	110	10.6
590-Amber	75	7.2	95	9.1	115	11.0	150	14.4	180	17.3
630-Red	30	2.9	55	5.3	85	8.2	115	11.0	145	13.9
660-Deep Red	40	3.8	70	6.7	105	10.1	140	13.4	170	16.3
IR730	35	3.4	65	6.2	95	9.1	125	12.0	155	14.9
White	50	4.8	100	9.6	150	14.4	200	19.2	300	28.8

Irradiance charts can be found on our website

### **Surface Mat Styles**

Array top surfaces come in two styles, Lens Mat and Diffuse Mat.



### **Lens Mat Surface**

- Ultra-clear, molded to fit into the holes of a Para-dox<sup>®</sup> Reaction Block
- Captures nearly all light emitted by the array's LEDs and directs it into the vials in the reaction block
- · Chemically inert silicone



### **Diffuse Mat Surface**

- Flat surface, making for easy pairing with SLAS footprint apparatus
- Can be used for niche applications such as illuminating cell culture flasks, reservoir plates, large scale containers, etc.
- Chemically inert silicone

### **About Array Cooling and Base Options**

Lumidox® II LED Arrays can generate a considerable amount of heat at any output stage and therefore need to be cooled. Both Lens Mat and Diffuse Mat style arrays are available with an Active Cooling base, Solid base or Flow-Through base. Each has it's own specific way of cooling the LEDs in the array and can affect different application situations. Note: solid and flow-through base arrays are not self-cooling and require the use of a sufficient external chiller/cooling device.

**Active Cooling Base** (underside shown)



**Solid Base** (shown with Thermal Transfer Deck)



Flow-Through Base (connects directly to chiller)



### **Array Base Comparison**



### **Active Cooling Base:**

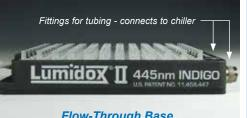
- · Self-cooling, no external cooling source required
- · Fully conforms to SLAS/ANSI standard dimensions
- Ideal for lower output applications like cell culture and PCR work (may require special adapter)
- Not compatible with tumble stirrers or devices that generate powerful magnetic fields

# LUMICOX 11 445nm INDIGO Solid Base

Nearly 3x the radiometric power output of Active Cooling Base arrays (external cooling source required)

### Solid Base:

- External cooling source is required (a Thermal Transfer Deck with a recirculating liquid chiller is recommended)
- A Thermal Transfer Deck (TTD) can be attached to the base when used in conjunction with a recirculating chiller. The TTD can be removed if using a different cooling source, such as a cooling bay
- Fully conforms to SLAS/ANSI standards and can be used with cooling baths, plates, or other cooling chamber (if NOT being used with our Thermal Transfer Deck and recirculating liquid chiller)
- Ideal for applications requiring high output up to nearly 3x more radiometric power output than Active Base arrays\*



### Flow-Through Base

Nearly 3x the radiometric power output of Active Cooling Base arrays (connection to circulating liquid chiller required)

### **NEW!** Flow-Through Base:

- Direct connection to recirculating liquid chiller (required). Cooled liquid flows through the array base itself (no need for Thermal Transfer Deck)
- Ideal for applications requiring high output up to nearly 3x more radiometric power output than Active Base arrays\*
- Light Weight improved usability with orbital shakers due to lower overall mass
- Shorter overall height than active base array offers improved compatibility with tumble stirrers (less distance between stirrer and sample)

973-616-0700 www.analytical-sales.com

<sup>\*</sup> Most LED arrays (excluding Discovery, page 23) are wavelength-specific - only one wavelength per device

<sup>\*\*</sup> Calibration data is stored onboard (not on the controller), allowing the use of different illuminators with one controller. Controller can only operate 1 device at a time. STAGE settings are NOT user-adjustable and must be configured prior to shipping

<sup>\*</sup> For comparison, Radiant Flux Value charts for Active Cooling Base and Solid/Flow-through Base Arrays are posted on our website. Note: All LED arrays can operate in an incubator at 37°C, 95% humidity

### **Photoredox Catalysis**

### **96-Position LED Arrays**





**Lumidox® II 96-Position Arrays** 



Flow-Through Base

96-Position LED Arrays with Lens Mat **Active Cooling Base** Flow-Through Base\* Solid Base\* Wavelength (nm) Description Catalog No. Catalog No. Catalog No. LUM296LS365 LUM296LF365 UV365 Lumidox II 96-Position LED Array with Lens Mat LUM296LA365 UV375 Lumidox II 96-Position LED Array with Lens Mat LUM296LA375 LUM296LF375 LUM296LS375 UV385 Lumidox II 96-Position LED Array with Lens Mat LUM296LA385 LUM296LF385 LUM296LS385 UV395 Lumidox II 96-Position LED Array with Lens Mat LUM296LA395 LUM296LF395 LUM296LS395 UV405 Lumidox II 96-Position LED Array with Lens Mat LUM296LA405 LUM296LF405 LUM296LS405 Lumidox II 96-Position LED Array with Lens Mat LUM296LA420 LUM296LF420 LUM296LS420 420-VIOLET LUM296LF445 445-INDIGO Lumidox II 96-Position LED Array with Lens Mat LUM296LA445 LUM296LS445 470-BLUE Lumidox II 96-Position LED Array with Lens Mat LUM296LA470 LUM296LF470 LUM296LS470 LUM296LA505 LUM296LF505 LUM296LS505 505-CYAN Lumidox II 96-Position LED Array with Lens Mat 527-GREEN LUM296LA527 LUM296LF527 LUM296LS527 Lumidox II 96-Position LED Array with Lens Mat LUM296LF590 590-AMBER LUM296LA590 LUM296LS590 Lumidox II 96-Position LED Array with Lens Mat 630-RED Lumidox II 96-Position LED Array with Lens Mat LUM296LA630 LUM296LF630 LUM296LS630 660-DEEP RED Lumidox II 96-Position LED Array with Lens Mat LUM296LF660 730-IR Lumidox II 96-Position LED Array with Lens Mat LUM296LF730 Lumidox II 96-Position LED Array with Lens Mat LUM296LAWHT WHITE LUM296LFWHT LUM296LSWHT

\* requires the use of a sufficient chiller/cooling device

See pages 20-21 for details on surface mats and bases




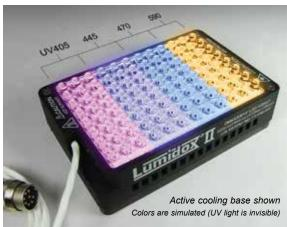






96-Position I	LED Arrays with <b>Diffuse Mat</b>	<b>Active Cooling Base</b>	Flow-Through Base*	Solid Base*
Wavelength (nm)	Description	Catalog No.	Catalog No.	Catalog No.
UV365	Lumidox II 96-Position LED Array with Diffuse Mat	LUM296DA365	LUM296DF365	LUM296DS365
UV375	Lumidox II 96-Position LED Array with Diffuse Mat	LUM296DA375	LUM296DF375	LUM296DS375
UV385	Lumidox II 96-Position LED Array with Diffuse Mat	LUM296DA385	LUM296DF385	LUM296DS385
UV395	Lumidox II 96-Position LED Array with Diffuse Mat	LUM296DA395	LUM296DF395	LUM296DS395
UV405	Lumidox II 96-Position LED Array with Diffuse Mat	LUM296DA405	LUM296DF405	LUM296DS405
420-VIOLET	Lumidox II 96-Position LED Array with Diffuse Mat	LUM296DA420	LUM296DF420	LUM296DS420
445-INDIGO	Lumidox II 96-Position LED Array with Diffuse Mat	LUM296DA445	LUM296DF445	LUM296DS445
470-BLUE	Lumidox II 96-Position LED Array with Diffuse Mat	LUM296DA470	LUM296DF470	LUM296DS470
505-CYAN	Lumidox II 96-Position LED Array with Diffuse Mat	LUM296DA505	LUM296DF505	LUM296DS505
527-GREEN	Lumidox II 96-Position LED Array with Diffuse Mat	LUM296DA527	LUM296DF527	LUM296DS527
590-AMBER	Lumidox II 96-Position LED Array with Diffuse Mat	LUM296DA590	LUM296DF590	LUM296DS590
630-RED	Lumidox II 96-Position LED Array with Diffuse Mat	LUM296DA630	LUM296DF630	LUM296DS630
660-DEEP RED	Lumidox II 96-Position LED Array with Diffuse Mat	LUM296DA660	LUM296DF660	LUM296DS660
730-IR	Lumidox II 96-Position LED Array with Diffuse Mat	LUM296DA730	LUM296DF730	LUM296DS730
WHITE	Lumidox II 96-Position LED Array with Diffuse Mat	LUM296DAWHT	LUM296DFWHT	LUM296DSWHT

\* requires the use of a sufficient chiller/cooling device









### **Discovery/Screening 96-Position LED Arrays**

Lumidox® II Discovery LED Arrays for screening offer scientists an economical and efficient way to evaluate most of the wavelengths that the Lumidox II line of products has to offer. Discovery LED arrays come in varying wavelength combinations and are available with an active cooling, solid or flow-through base.

There are currently 15 wavelength options available in the Lumidox II product line. With Discovery LED arrays, 9 of those wavelengths are combined into 3 units (no need to purchase 9 individual units). The three models of Discovery LED arrays come in these wavelength combinations:

- Discovery 1 (3 UVs):
   375nm, 385nm, 395nm (4 columns of 8 LEDs / wavelength)
- Discovery 2 (UV405, Indigo, Blue & Amber):
   405nm, 445nm, 470nm, 590nm (3 columns of 8 LEDs / wavelength)
- Discovery 3 (Cyan, Green): 505nm, 527nm (6 columns of 8 LEDs / wavelength)

The six remaining wavelengths in the Lumidox II line - UV365, 420-VIOLET, 630-RED, 660-DEEP RED, 730-IR, and White - are not compatible for placement in Discovery LED arrays due to varying electrical conditions. They can, however, be purchased as single wavelength units to complete your LED array collection.

### 96-Position Discovery LED Arrays with Lens Mat

		Active Cooling Base	Flow-Through Base*	Solid Base
Wavelength (nm)	Description	Catalog No.	Catalog No.	Catalog No.
UV375 UV385 UV395	Discovery 1 LED Array w/ Lens Mat (4 rows of 8 LEDs per wavelength)	LUM296LAG1	LUM296LFG1	LUM296LSG1
UV405				
445-INDIGO	Discovery 2 LED Array w/ Lens Mat	LUM296LAG2	LUM296LFG2	LUM296LSG2
470-BLUE	(3 rows of 8 LEDs per wavelength)	LOWIZOOL/ (OZ	LOWIZOULI OZ	LOWIZOOLOGZ
590-AMBER				
505-CYAN	Discovery 3 LED Array w/ Lens Mat	LUM296LAG3	LUM296LFG3	LUM296LSG3
527-GREEN	(6 rows of 8 LEDs per wavelength)	LOMZSOLAGS	LOWIZOULI GO	LOWIZOCOOS
Single Wavelengt	th LED Arrays			
UV365	96-Position LED Array w/ Lens Mat	LUM296LA365	LUM296LF365	LUM296LS365
420-VIOLET	96-Position LED Array w/ Lens Mat	LUM296LA420	LUM296LF420	LUM296LS420
630-RED	96-Position LED Array w/ Lens Mat	LUM296LA630	LUM296LF630	LUM296LS630
660-DEEP RED	96-Position LED Array w/ Lens Mat	LUM296LA660	LUM296LF660	LUM296LS660
730-IR	96-Position LED Array w/ Lens Mat	LUM296LA730	LUM296LF730	LUM296LS730
WHITE	96-Position LED Array w/ Lens Mat	LUM296LAWHT	LUM296LFWHT	LUM296LSWH
			*	

\* requires the use of a sufficient chiller/cooling device

### **Thermal Transfer Decks**

See page 25 for more information

Cat. No.	Description
266530	SLAS Thermal Transfer Deck (TTD)
266540	TTD+ (Thermal Transfer Deck with High-end Fittings)
266550	SLAS Footprint, "Straight-Thru" Thermal Transfer Deck









### Lumidox II 24-Position LED Arrays are available in the these wavelengths:

**Lumidox® II - 24 Position LED Arrays** 

65 (UV365)	395 (UV395)	470 (Blue)	590 (Ambe
75 (UV375)	405 (UV405)	505 (Cyan)	630 (Red)
85 (UV385)	445 (Indigo)	527 (Green)	White

### Lumidox® II 24-position LED Arrays with 9mm Spacing

- Typically used with a Para-dox® 24-well Reaction Block for 8x30mm vial inserts (see page 10)
- Can also be used with a HTe-Chem Electrochemistry Assembly (see page 30)

		Active Cooling Base	Flow-Through Base*	Solid Base*
Wavelength (nm)	Description	Catalog No.	Catalog No.	Catalog No.
UV365	24-Well LED Array with 9mm Spacing, Lens Mat	LUM224LA365	LUM224LF365	LUM224LS365
UV375	24-Well LED Array with 9mm Spacing, Lens Mat	LUM224LA375	LUM224LF375	LUM224LS375
UV385	24-Well LED Array with 9mm Spacing, Lens Mat	LUM224LA385	LUM224LF385	LUM224LS385
UV395	24-Well LED Array with 9mm Spacing, Lens Mat	LUM224LA395	LUM224LF395	LUM224LS395
UV405	24-Well LED Array with 9mm Spacing, Lens Mat	LUM224LA405	LUM224LF405	LUM224LS405
445-INDIGO	24-Well LED Array with 9mm Spacing, Lens Mat	LUM224LA445	LUM224LF445	LUM224LS445
470-BLUE	24-Well LED Array with 9mm Spacing, Lens Mat	LUM224LA470	LUM224LF470	LUM224LS470
505-CYAN	24-Well LED Array with 9mm Spacing, Lens Mat	LUM224LA505	LUM224LF505	LUM224LS505
527-GREEN	24-Well LED Array with 9mm Spacing, Lens Mat	LUM224LA527	LUM224LF527	LUM224LS527
590-AMBER	24-Well LED Array with 9mm Spacing, Lens Mat	LUM224LA590	LUM224LF590	LUM224LS590
630-RED	24-Well LED Array with 9mm Spacing, Lens Mat	LUM224LA630	LUM224LF630	LUM224LS630
WHITE	24-Well LED Array with 9mm Spacing, Lens Mat	LUM224LAWHT	LUM224LFWHT	LUM224LSWHT

<sup>\*</sup> requires the use of a sufficient chiller/cooling device

### See pages 20-21 for details on surface mats and bases





### **Lumidox® II 24-position LED Arrays with 18mm Spacing**

Built specifically for use with our Para-dox® 24-well, 18mm spaced Reactor Blocks

See page 14 for more information

		Active Cooling Base	Flow-Through Base*	Solid Base*
Wavelength (nm)	Description	Catalog No.	Catalog No.	Catalog No.
UV365	24-Well LED Array with 18mm Spacing, Lens Mat	LUM22418LA365	LUM22418LF365	LUM22418LS365
UV375	24-Well LED Array with 18mm Spacing, Lens Mat	LUM22418LA375	LUM22418LF375	LUM22418LS375
UV385	24-Well LED Array with 18mm Spacing, Lens Mat	LUM22418LA385	LUM22418LF385	LUM22418LS385
UV395	24-Well LED Array with 18mm Spacing, Lens Mat	LUM22418LA395	LUM22418LF395	LUM22418LS395
UV405	24-Well LED Array with 18mm Spacing, Lens Mat	LUM22418LA405	LUM22418LF405	LUM22418LS405
420-VIOLET	24-Well LED Array with 18mm Spacing, Lens Mat	LUM22418LA420	LUM22418LF420	LUM22418LS420
445-INDIGO	24-Well LED Array with 18mm Spacing, Lens Mat	LUM22418LA445	LUM22418LF445	LUM22418LS445
470-BLUE	24-Well LED Array with 18mm Spacing, Lens Mat	LUM22418LA470	LUM22418LF470	LUM22418LS470
505-CYAN	24-Well LED Array with 18mm Spacing, Lens Mat	LUM22418LA505	LUM22418LF505	LUM22418LS505
527-GREEN	24-Well LED Array with 18mm Spacing, Lens Mat	LUM22418LA527	LUM22418LF527	LUM22418LS527
590-AMBER	24-Well LED Array with 18mm Spacing, Lens Mat	LUM22418LA590	LUM22418LF590	LUM22418LS590
630-RED	24-Well LED Array with 18mm Spacing, Lens Mat	LUM22418LA630	LUM22418LF630	LUM22418LS630
WHITE	24-Well LED Array with 18mm Spacing, Lens Mat	LUM22418LAWHT	LUM22418LFWHT	LUM22418LSWHT

\* requires the use of a sufficient chiller/cooling device





### TECH NOTE:

If using in conjunction with a Flow Reactor (page 28), a Thermal Transfer Deck with High-end Fittings (TTD+) must be used



Cat. No.	Description	Qty
266530	SLAS Thermal Transfer Deck (TTD)	Each
266540	TTD+ (Thermal Transfer Deck with High-end Fittings)	Each
266550	SLAS Footprint, "Straight-Thru" Thermal Transfer Deck+ (Thermal Transfer Deck with High-end Fittings)	Each

### **Thermal Transfer Decks**

- Must be used with a recirculating liquid chiller or heater
- Can be attached to a Lumidox® II solid base LED arrays for direct cooling of the array

When connected to an external recirculating liquid chiller or heater, our Thermal Transfer Decks can be used as both chilling plates or hot plates. Apply heat or cold directly to your samples or sample vessels (such as Para-dox® Reaction Blocks), or use it to cool your Lumidox® II solid base LED array.

Thermal Transfer Decks may be linked in novel ways to form gradients, or to serve other more experimental needs. Push-toconnect fittings allow for quick tubing insertion/removal. Input and Output ports are user configurable, and may be relocated between side and top faces\*. Units are shipped with side exit ports as standard. Decks are stackable, and multiple decks can be chained together for a total temperature control solution. Compatible with a wide variety of coolants (water, propylene glycol, ethylene glycol, etc.).

\* Ports are not user configurable on the Straight-Thru TTD



Attach a Thermal Transfer Deck+ to a Lumidox II SOLID BASE LED Array for direct cooling of the array



Use an additional TTD+ to transfer heat or cold directly to your reaction block samples



Wavelength


445nm - Indigo

527nm - Green

660nm - Deep Red

470nm - Blue

630nm - Red



Lumidox / PCR Setup



Lumidox / Cell Culture Setup



### Lumidox® II for Cell Culture / Biological Applications

PCR & Cell Culture Plates, LED Arrays & Adapters

We can support your photon irradiation needs for your cell culture or biological applications, such as:

- Photoconverting live mammalian cells with Dendra protein for fluorescent imaging days after photoconversion
- Testing of light-induced toxicity of certain compounds on different cell lines for photodynamic therapy applications
- Studying the photothermal effects of compounds in live cells
- Testing photodynamic therapy of various innovative compounds on live cells
- The use of photodynamic therapy as a type of cancer treatment

### **Lumidox II LED Arrays with Active Cooling Base**

Lumidox II LED arrays generate wavelength specific light for your cell culture or biological experimentation.

- Available in 15 wavelengths from UV, Visible through IR.
- Run at 37°C indefinitely (70°C max) at humidity <=99%.
- Active Cooling Base LED arrays are fully compatible with incubation chambers.
- Use Lens Mat Arrays for 24 or 96 well flat bottom collection plates, or with Analytical's 48-well TCR.
- Use **Diffused Mat** Arrays for cell culture flasks, petri dishes, larger 12-well and 6-well cell culture plates, etc..
- Active Cooling Base arrays are recommended for bio/cell culture work, but other base configurations are available.

### **Cell Culture Plate Adapters**

These adapters are designed for **Lens Mat** arrays (not compatible with diffuse mat arrays). Plate specific adapters are currently available for 24 and 96-well cell culture plates. They provide consistent and proper alignment of the plate to the LED array. We currently produce adapters for the following plates:

- All our Low Profile collection plates
- Cellvis P96-1.5H-N
- Greiner 655180
- · Corning Costar cell culture plates
- Eppendorf cell culture plates (contact us with your specific plate)
- Thermo Scientific Nunc MicroWell plates
- Perkin Elmer ViewPlate (formerly Packard ViewPlate)

Adapters are available for any standard cell culture plate by request.

### Lumidox® II Controller

- Five stages of light intensity to choose from that can be calibrated to your custom levels at the time of purchase - see STAGE settings, page 19.
- Controller has an onboard timer to reproducibly limit exposure.



### Cell Culture Plate Adapters Catalog No. Description A655180

LUM296LA445

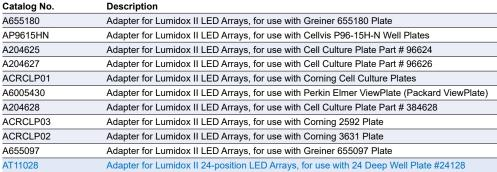
LUM296LA470

LUM296LA527

LUM296LA630

LUM296LA660

LUM296LAWHT



Recommended wavelengths for biological and cell culture work. Other wavelengths are available.

Lumidox® II 96-position LED Array with Lens Mat & Active Cooling Base

Lumidox® II 96-position LED Array with Lens Mat & Active Cooling Base

Lumidox® II 96-position LED Array with Lens Mat & Active Cooling Base

Lumidox® II 96-position LED Array with Lens Mat & Active Cooling Base

Lumidox® II 96-position LED Array with Lens Mat & Active Cooling Base

Lumidox® II 96-position LED Array with Lens Mat & Active Cooling Base

Lumidox® II LED Arrays with Active Cooling Base

Description

### **Cell Culture Plates**

Catalog No.	Description	QTY
96624	96-well Cell Culture/Imaging Microplate (Agilent) - Clear with Flat Bottom, 400µL Per Well	40
96518	96 Well, Flat Bottom Clear PS Microplate, 25-340μL working volume per well	100
96626	96-well Cell Culture/Imaging Microplate (Agilent) - Black with Clear Flat Bottom, 400µL Per Well	32
961515	Cellvis 96-well Black Polystyrene/Glass Bottom Plate with high performance #1.5 cover glass	20
96097	96 Well, Black/Clear Flat Bottom Well PS Microplate, 25-340μL working volume per well, high binding, sterile	40
384628	384-well Cell Culture/Imaging Microplate, 140µL Per Well	32
24128	24 Deep Well Plate, V-Bottom	50

Please see our website or catalog for additional collection plates



24 well setup with Lumidox 24-well LED Array - See page 24 for array options



Cap Mats and Films for PCR Plates

	1
96726	
	96726

**PCR Plate Adapter** 

Description


PCR Plate Adapter for Lumidox®II 96-position LED Lens Mat Arrays

Catalog No.

Cat. No.	Description	QTY
96726	6mm Silicone/PTFE Cap Mats for 96-well PCR Collection Plates	5
96104	Pattern Adhesive Resealable Silicone Sealing Film, Round 96-Well Pattern	5









### **Flow Reactor**

The Para-dox® Flow Reactor offers an alternative way to conduct photoreactive research on fluidic samples. Used in conjunction with a Lumidox®II Diffuse Mat Array, wavelength-specific light can be applied to sample fluid circulating through 1/8" OD tubing. The Flow Reactor can be liquid cooled or heated and is highly configurable. Add a Thermal Transfer Deck for a complete flow solution.

Users may configure the Flow Reactor in various ways, including multiple input streams using the machined channels. Tubing can be replaced and installed by the user with a tubing tamp tool.

- SLAS/SBS footprint
- Dripless CPC fittings
- 1/8" OD unions for ease of analyte injection
- User-configurable output/input locations, side or top (factory set to side).
- Exposure volume of 2mL using 1/8" OD, 1/16" ID tubing. The exposure volume may be set to 1mL if two streams are used.
- FEP Tubing Provided
- Cradled design reduces light bleed and helps "seat" and align Lumidox unit
- Compatible with water, glycol based coolants, and silicone based coolants

### Flow Reactor

Catalog No.	Description	Qty
266100	Flow Reactor	Each



### Recommended chiller:


Cat. No.	Description	Qty
TCube Edge	TCube Edge Chiller	Each













# A lamp system specifically designed for your experimental needs!

### LumLamp

The LumLamp system stands apart with multiple wavelengths, tight linewidths, and remote (corded) operation. It has radiant flux levels up to 3W. LumLamps are directly controlled with our Lumidox® II Controller, providing optical stability, user configurable timing and output configuration.

With 4 differing reflector types, 3 styles of lens, and up to 12 wavelengths, LumLamp is available in 104+\* possible configurations.

### Lens Types:







### **Reflector Types:**

15° Narrow Spot Beam 30° Medium Beam 40° Wide Beam 80° Extra Wide Beam

### LumLamps are available in the following wavelengths:

365 (UV365)	395 (UV395)	470 (Blue)	590 (Amber
375 (UV375)	405 (UV405)	505 (Cyan)	630 (Red)
385 (UV385)	445 (Indigo)	527 (Green)	White

<sup>\*</sup> Contact us for custom wavelengths

### **Lumidox® II Controller**

- Controls the output of a Lumidox Array or LumLamp
- 5 individually calibrated levels of optical power (STAGES)
- Optical power levels are provided in easy to read, easy to calculate whole numbers
- Onboard illumination elapsed timer
- Automatic countdown shut off timer
- USB Enabled API for advanced users running their setups remotely

### **Lumidox II LED Controller**

Catalog No.	Description	Qty
LUM2CON	Lumidox II LED Controller.	Each
	Includes: Controller, Power Supply, Power Cable, Manual	



Lumidox Controllers come with one pair of UV protective goggles. Additional goggles can be purchased.

### **UV Safety Goggles**


O V Guicty		
Catalog No.	Description	Qty
UVGoggles	Additional UV Safety Goggles	Each





Electrochemistry HTe<sup>-</sup>Chem Assemblies Electrochemistry









### HTe-Chem Electrochemistry Assemblies

Analytical Sales' new **HTe<sup>-</sup>Chem** line of products allows for broad electrochemical reactions (such as electrosynthesis, organic electrochemistry, electrophotochemistry, etc.) to be carried out on Analytical Sales standard 24-well minirack platform. HTe<sup>-</sup>Chem allows you to accelerate your electrochemistry workflow by permitting multiple simultaneous constant current, constant voltage, and/or electrophotochemical experiments to be run.

There are two optimized setups to choose from:

The **constant current** setup allows the user to set a precise current, which will be maintained by the power supply throughout the reaction. The voltage will automatically be varied based on the changing electrical conditions as the reaction progresses.

The **constant voltage** setup allows the user to set a precise voltage, which will be maintained by the power supply throughout the reaction. In this setup, the current will automatically be varied based on the changing electrical conditions as the reaction progresses.

### HTe<sup>-</sup>Chem Assemblies & Kits

Cat. No.	Description	Qty
700100	Constant Current Electrochemistry Assembly	Each
700150	Constant Current Electrochemistry Kit (Includes Electrode Kit)	Each
700200	Constant Voltage Electrochemistry Assembly	Each
700250	Constant Voltage Electrochemistry Kit (Includes Electrode Kit)	Each

### Electrodes for HTe<sup>-</sup>Chem Assemblies

Analytical Sales offers a myriad of electrode choices which can be used as either cathodes or anodes depending on your experimental needs.


Cat. No.	Description	Qty
700500	Graphite Electrodes	30
700500-250	Graphite Electrodes - Bulk Pack	250
700550	Tin Electrodes	25
700575	Cadmium Electrodes	25
700600	Zinc Electrodes	25
700600-250	Zinc Electrodes - Bulk Pack	250
700650	Platinum Electrodes	25
700656	Platinum Electrodes - Row Pack	6
700675	Iron Electrodes	25
700700	Stainless Steel Electrodes	25
700700-250	Stainless Steel Electrodes - Bulk Pack	250
700725	Cobalt Electrodes	25
700750	Nickel Electrodes	25
700800	NiChrom Electrodes	25
700800-250	NiChrom Electrodes - Bulk Pack	250
700850	Copper Electrodes	25
700900	Aluminum Electrodes	25
700950	Magnesium Electrodes	25
700400	Electrode Kit. Includes One Pack of Each of Graphite, Zinc, Stainless Steel, Nickel, NiChrom, Aluminum, Copper and Magnesium Electrodes (platinum not included)	Each























### **Power Supply and Accessories**

Cat. No.	Description	Qty
700050	Calibrated DC Power Supply, 4 Output Multi Range, 420W Combined Output	Each
700060	Breakout Cable Assembly, for use with Calibrated DC Power Supply	Each
700070	Ribbon Cable (if using alternate power supply)	Each
701020	Replacement PCB Jumpers (for constant current setup)	100
701015	Upper Gasket (recommended: replace after 3-5 uses)	5
701005	Lower Gasket (recommended: replace after 3-5 uses)	5
701025	PFA Sheet for HTe <sup>-</sup> Chem Assembly (recommended: replace after every use)	25
24260	Bottom Rubber Mats	25
84001-CASE	1mL Clear Glass Shell Vial	1000





For experimentation with electrophotochemical reactions, HTe<sup>-</sup>Chem assemblies are fully compatible for use with Lumidox<sup>®</sup>II 24-well, 9mm spaced LED arrays.

See page 24 for more information



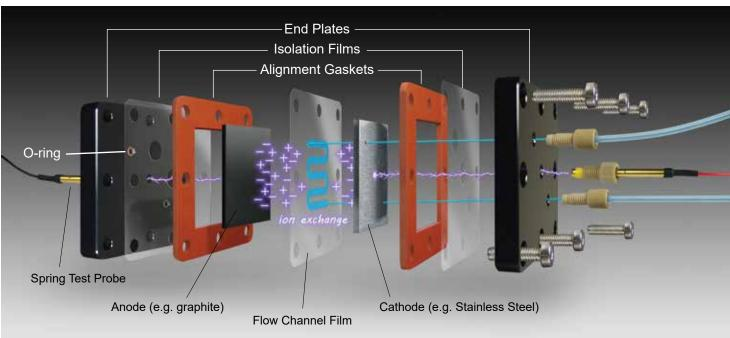
Electrochemistry Flow Electrolysis Electrochemistry

### **Flow Electrolysis**


Analytical is pleased to offer a solution for electrolysis experimentation in the form of a standardized flow electrolysis setup. This new and upcoming technology allows for rapid and efficient production of complex chemical compounds via flow electrolysis. With an interelectrode gap smaller than a millimeter, and the introduction of flow geometries that promote turbulent mixing, our Flow Electrolysis Cell allows for heightened selectivity and yield when compared to flask based reactors. Additionally, the Flow Electrolysis Cell requires minimal new equipment to use. With fittings for 1/8" OD HPLC tubing, fluid flow and electrodes can be connected to power supplies via standard connectors will automatically be varied based on the changing electrical conditions as the reaction progresses.

### **Undivided Cell (single stream)**

In an undivided cell, both electrodes are washed with the same electrolyte and only one fluid circuit is used; the opposite side of the cell is sealed with HPLC plugs and an electrode without through-holes. This allows for low-resistance reactions which will output combined products.







### Flow Electrolysis Undivided Cell (single stream) Assembly

### Assembly includes:

- Impervious Graphite Plate Electrode (anode)
- 316L Stainless Steel Plate Electrode (cathode)
- Flow Channel PFA Films (1 Meandering, 1 Tangential, 1 Simple, 1 Fin Separator)
- Isolation Layer PFA Films (2)
- Orange Silicone Rubber Alignment Gaskets (2)
- Viton<sup>™</sup> Chemical-resistant Internal O-rings, 2mm ID (2)
- Viton™ Chemical-resistant External O-rings, 3mm ID (2)
- Spring Test Probes/Pogo Pins (1 red, 1 black)
- Aluminum End Plates (2)
- Fittings and Hardware

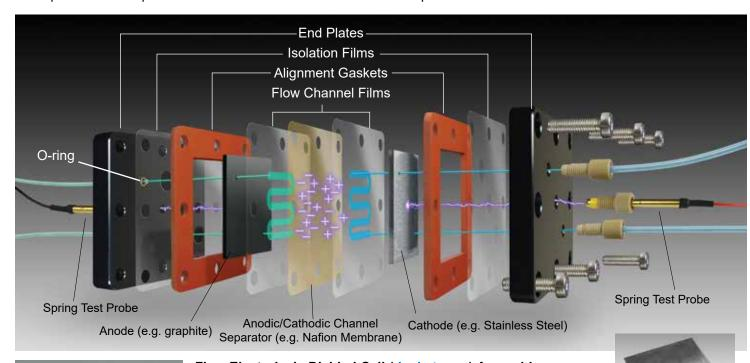
Cat. No.	Description	Qty
F1088100	Flow Electrolysis Undivided Cell Assembly (single stream)	Each

### **Channel Film Volume**

Film Type	Surface Area (mm^2)	Volume at 0.254mm Thick (mm^3)	Volume at 0.127mm Thick (mm^3)
Simple	681.06193	0.26813	0.13407
Tangential	485.74568	0.19124	0.09562
Meandering	631.43901	0.24860	0.12430
Fin Separator	474.58642	0.18685	0.09342

### **Divided Cell (dual stream)**

In a divided cell the electrodes and their flow channels are separated by a Nafion membrane, allowing for reactions to be performed that produce separate output streams. This can be advantageous if the two electrolyte solutions are incompatible or if the products of their reaction are troublesome to separate.



# 0 0

### Flow Electrolysis Divided Cell (dual stream) Assembly


### Assembly includes:

- Impervious Graphite Plate Electrode with holes (anode)
- 316L Stainless Steel Plate Electrode (cathode)
- Flow Channel PFA Films (2 Meandering, 2 Tangential, 2 Simple, 2 Fin separator)
- Isolation Layer PFA Films (2)
- Nafion Ion Exchange Channel Separator Membrane
- Orange Silicone Rubber Alignment Gaskets (2)
- Viton Chemical-resistant Internal O-rings, 2mm ID (4)
- Viton Chemical-resistant External O-rings, 3mm ID (4)
   Spring Test Probes/Pogo Pins (1 red, 1 black)
- Aluminum End Plates (2)
- Fittings and Hardware

Cat. No.	Description	Qty
F1088200	Flow Electrolysis Divided Cell Assembly (dual stream)	Each








### **Electrode Plates and Consumable Accessories**

Cat. No.	Description	Qty
F1088109	316L Stainless Steel Plate Electrode (cathode)	Each
F1088119	Titanium Electrode (cathode)	Each
F1088108	Impervious Graphite Plate Electrode (anode)	Each
F1088208	Impervious Graphite Plate Electrode (anode) w/ Holes	Each
F1088405	PFA Isolation Layer Films	25
F1088504	Silicone Rubber Alignment Gaskets	10
F1088406	PFA Simple Channel Films	25
F1088403	PFA Meandering Channel Films	25
F1088407	PFA Tangential Mixer Channel Films	25
F1088410	PFA Fin Separator Channel Films	25
F1088201	Nafion Ion Exchange Channel Separator	Each
F1088302	Viton Chemical-resistant External O-rings	50
F1088301	Viton Chemical-resistant Internal O-rings	50
F1088303	Spring Test Probes / Pogo Pins	10
F1030050	Flow Electrolysis Power Supply	Each



Accessories EquaVAP Evaporators Accessories



### PRODUCT NOTE:

Requires regulated air supply set between  $80-110~\mathrm{psi}$ 

# EquaVAP® 96-Well Blowdown Evaporators - for Reaction Blocks

### Rapidly evaporates common organic solvents

• Internal Flow Equalizers -

Distributes equal output across all needle ports to ensure even and symmetrical evaporation.

- Stainless Steel Needle Tips -Long term robust use, sturdy, wide solvent compatibilities
- Step-down Height Adjustment -Offers positive repeatable height positions
- Stand Alone -

Simple to operate, connects to Nitrogen or air supply with a standard socket

• Small Footprint (8" base) -

Fits into small glove boxes & standard fume hoods



### 96-Well EquaVAP Evaporator

 Use with 96-well Reaction Blocks with 1mL Vials or 96-well Polypropylene Collection Plates

Cat. No.	Description
23096	EquaVAP 96-Well Blowdown Evaporator


### **EVAPORATION TIMES**

Chemical	Avg Evap Time* (HH:MM:SS)
Dichloromethane 99.9%	00:00:23
Acetone 100%	00:02:04
Methanol 99.9%	00:06:09
Ethyl Acetate	00:03:04
Acetonitrile	00:06:37
Isopropyl Alcohol 99.0%	00:08:48
Water (DI)	01:23:46

Conditions: 100 uL of solvent evaporated at AIR flow of 100 L/min (using 1mL round deep well plate)

\*Individual results may vary


### EquaVAP® 48 and 24-Well Blowdown Evaporators - for Reaction Blocks



### 48-Well EquaVAP Evaporator

 Use with 48-well Aluminum Reaction Blocks with 2mL Vials (101480), (48612), (48012)

Cat. No.	Description
23048	EquaVAP 48-Well Blowdown Evaporator for 48-Well Reaction
	Blocks with 2mL vials



### 24-Well EquaVAP for 9mm Vial Spacing

- Use with 24-well optimization blocks with 9mm vial spacing
- 24-well block fits into 96-well footprint with use of rack adapter (24245)

Cat. No.	Description
23024-09	EquaVAP 24-Well Evaporator for 24-Well Reaction Blocks with
	9mm Vial Spacing



### 24-Well EquaVAP Evaporator (20mm)

- 20mm center-to-center needle distance
- Use with 24-well Aluminum Reaction Blocks with 1 Dram (4mL) or 2 Dram (8mL) Vials (24015), (24017), (24615), (24617)

Ca	t. No.	Description
230	024-20	EquaVAP 24-Well Evaporator for 24-Well Reaction Blocks with
		20mm Spacing



### 24-Well EquaVAP Evaporator (18mm)

- 18mm center-to-center needle distance
- Use with 24-well **Aluminum Reaction Blocks** with 18mm Well Spacing (101240), (24626)

Cat. No.	Description
23024-20	EquaVAP 24-Well Evaporator for 24-Well Reaction Blocks with
	18mm Spacing






Accessories **Accessories Collection Plates & Cap Mats Thermal Adapter Plates** 



### Advantage™ 1mL Collection Plates

### Round Well with Round Bottom

Cat. No.	Description	Qty
17P687Z	1mL 96-Well Collection Plate with Round Well Bottoms	20
17P687	1mL 96-Well Collection Plate with Round Well Bottoms	20



### Advantage™ 96-Well Cap Mats - Round Well


Cat. No.	Description	Qty
965075	Purple Pre-Scored Ultra Thin Round Cap Mat	5
964075	Clear Pre-Slit Ultra Thin Round Well Cap Mat	5
96057	Autosampler Compatible 1mL Cap Mat with "X"	20



### Advantage™ 2mL 96-Well Collection Plates

Square Well with	V-Shaped	l or Round	<b>Bottom</b>
------------------	----------	------------	---------------

Cat. No.	Description	Qty
27P687	2mL 96-Well Collection Plate with Round-Bottom Wells	20
59623-23	2mL 96-Well Collection Plate with <b>V-Bottom</b> Wells	10



### Advantage™ 96-Well Cap Mats - Square Well

Cat. No.	Description	Qty
965085	Purple Ultra Thin <i>Pre-Slit</i> Square Cap Mat	5
964008	Mighty Mat Purple Ultra Thin Square Cap Mat	5
2726	2mL Pierceable Cap Mat with "X" on Surface	20







# 24-Well Collection Plates and Cap Mats

Cat. No.	Description	Qty
24727	24-Well Collection Plate with Round-Bottom Wells. 10mL/well, 240mL max	25
24108	24-Well Collection Plate with Pyramid-Bottom Wells. 10mL/well, 240mL max	25
24777	Silicone/PTFE Cap Mat for 24-well Collection Plates	5
24128	24 Well Plate, V-Bottom, 15mL Per Well, Polypropylene (127.2L x 85.3W x 63.2H in mm)	50



Fits nicely with Lumidox® II 24-well LED arrays










### **Thermal Adapter Plates**

- For improved temperature transfer to samples
- For use with matching polypropylene collection plates

Our Thermal Adapter Plates conform to the well shape of their complementing polypropylene collection plate. They ensure uniform thermal transfer for heating and cooling when used in conjunction with a heating block or chiller (not included). The plate features a SLAS footprint and easy to identify purple anodized coating.

Analytical Sales & Services can make Thermal Adapter Plates to accommodate any shape and style polypropylene collection plate we offer. Please call 973-616-0700 for more information.





### **Thermal Adapter Plates**

Cat. No.	Description	Qty
967720TAP	Thermal Adapter Plate for 967720 PP Collection Plate	Each
967720	2mL Round Well/Round Bottom 96-Well Collection Plate	25
59623-23TAP	Thermal Adenter Diete for E0022 22 DD Collection Diete	Each
09023-23TAP	Thermal Adapter Plate for 59623-23 PP Collection Plate	Eacn
59623-23	2mL Round Well/V-Bottom 96-Well Collection Plate	25
968810TAP	Thermal Adapter Plate for 1mL TrueTaper Collection Plate	Each
968810	1mL TrueTaper Collection Plate	25
968820TAP	Thermal Adapter Plate for 2mL TrueTaper Collection Plate	Each
968820	2mL TrueTaper Collection Plate	25
17P687ZTAP	Thermal Adapter Plate for 17P687Z PP Collection Plate	Each
17P687Z	1mL 17P687Z PP Collection Plate	25





Accessories Filter Plates Vial Trays and Loaders Accessories


### **Vacuum Manifold Filtration System**

### for SPE Sample Preparation

- Sturdy, clear acrylic construction
- Adjustable vacuum control
- Easy access to filtrate
- Compatible with all standard filter bottom microplates
- Collect into any storage plate
- · Compatible with robotic handling

The Advantage™ Vacuum Manifold Filtration System allows you to collect into any storage plate (including low volume collection plates) and is compatible with robotic handling systems. It uses an integral flat gasket between the collection plate and the filtration plate which stays totally secure within the system. A spacer is supplied for use with low volume collection plates. The Vacuum Manifold is constructed of tough acrylic for optimum performance and visual accessibility.

Cat. No.	Description	Qty
96844	Vacuum Manifold Filtration System for	Each
	SPF Sample Filtration	





### **Drug Discovery 96-Well Filter Plates**

• Low Protein Binding • General Filtration

Cat. No.	Description	Qty
964PP45	400μL Hydrophobic PP, 0.45μm	25

### **General Filtration 96-well Filter Plates**

- After SPE Dilute and Shoot
- Use prior to LCMS and Microarraying

Low Protein Binding - Sample in Solvent

Cat. No.	Description	Qty
96245-10	2mL Hydrophilic PP, 0.45µm	10
96254-10	2mL Hydrophobic, PP 0.45μm	10

### **Diatomaceous 96-Well Filter Plates**

- pH 1-13 No Pre-Treatment of the Bed is Necessary
- Packed with Flux Calcinated Diatomaceous Earth

Cat. No.	Description	Qty
96160-5	1mL Diatomaceous Filter Plate	5
96260-5	2mL Diatomaceous Filter Plate	5



**General Filtration 384-well Filter Plates** 

Cat. No.	Description	Qty
38407	384-Well Filter Plates, 140μL, Glass Fiber, 0.7μm	10
384603	Poly DVB SPE, 384 Well filter plate, 3mg/well	Each



### 24-well Filter Plates

Cat. No.	Description	Qty
24152	24 Well Filter Plates, PE 25µm, 15mL	15
2415SCX500	24 well SCX (Strong Cation exchange) 15 mL/500 mg bed	Each
241010	24 well Filter plates, Hydrophobic PP, 10 μm	25

### **Assembled Vials in Stackable Trays**

- For easy loading Saves Time!
- Our thorough QC process ensures *Less Evaporation* compared to loose vials

### 8x30mm Crimp Top Vials in Loaders






Recommended for top performance!

### Shell Vials in Loaders












Accessories Powder Transfer Plates Customer Service

### Powder Transfer Plate for 4x21mm Vials

Easily dispense powder into 4x21mm (50µL) Micro Vials

- Wide funneled holes guide powder into vials
- · Grooves on bottom surface "lock" vials into position to avoid spillage



### Use with:

- 96-Well Polypropylene Tray with 4x21mm Vials (96342)
- 4x21mm Vials (10421-Case) in 96-Well Micro Optimization Block (96970)

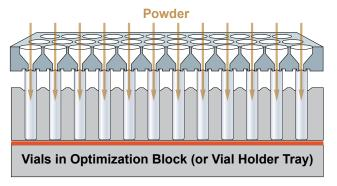
Cat. No.	Description	Qty
96T100	Powder Transfer Plate for 4x21 Vials	Each



Top Surface

**Bottom Surface** 

- · Wide funneled holes guide powder into vials
- Grooves on bottom surface "lock" vials into position to avoid spillage



- 1. Lower plate onto vials and let the vials "settle" into the grooves on the bottom surface of transfer plate
- 2. Powder can now be easily dispensed into each vial

### Powder Transfer Plate for 8x30mm Vials

Use to transfer powder from vial to vial or to mix powders between vials





Use with 96-Well Stackable Trays with 8x30mm Vials (884001 Shell), (884008 Crimp)

(,, (		
Description	Qty	
Powder Transfer Plate for 8x30mm Shell Vials	Each	
96-Well Stackable Tray Loaded with 8x30mm Shell Vials	Each	
NEW! Powder Transfer Plate for 8x30mm Crimp Vials	Each	
96-Well Stackable Tray Loaded with 8x30mm Crimp Vials	Each	
	Description Powder Transfer Plate for 8x30mm Shell Vials 96-Well Stackable Tray Loaded with 8x30mm Shell Vials NEW! Powder Transfer Plate for 8x30mm Crimp Vials	



Flip repeatedly to mix powders between vials

### We are here to serve your needs quickly and efficiently! How do we do it?

- Personalized consultations and direct technical support
- Immediate response times
- Various convenient methods of contact
  - Form submissions through our website
  - Direct email (sales@analytical-sales.com)
  - · Call us, a real person will answer!
- Virtual meetings with our sales team
  - Same day availability
  - Flexible scheduling
  - Accommodating international time zones
- Exceptional customer service
  - Receive a quote within less than one day
  - Email responses within hours, often minutes (during normal hours of operation)

### **How to Order**

To place your order, you will need to supply the catalog number, a brief description and size, or the particular specifications when indicated.

### You can order by:

Phone: 973-616-0700Fax: 973-616-0133

Email: orders@analytical-sales.comOnline store: www.analytical-sales.com

### **Terms of Payment**

If you have an account with Analytical Sales, we will bill you for your purchases. All prices are F.O.B. Flanders, NJ. Terms of payment are net 30 days. To open an account, please call us. We also accept Visa<sup>®</sup>, Mastercard<sup>®</sup>, and American Express<sup>®</sup>. PayPal<sup>®</sup> is also available when ordering from our website.

### Shipping

All items will be shipped via FedEx® Ground or common carrier unless otherwise instructed. Please examine all items immediately upon receipt. If you notice that an item was damaged in transit, it's important that you get a "damage notation" from the driver. If you notice damage upon unpacking an item, be sure to save all containers and packing materials. Please notify us immediately for instructions.

### Returns

To receive credit for any product you return, you must first receive authorization. Please contact us for instructions. Returns must be made within 10 days of receiving authorization.

### Pricing

To see pricing please visit www.analytical-sales.com/catalog/pricing. All prices are subject to change without notice.





179 Rt 206 • Flanders, NJ • 07836

Phone: 973-616-0700 • Fax: 973-616-0133

Email: info@analytical-sales.com
Website: www.analytical-sales.com

